Melt Pressure Transmitter

Model: PT124B-128

ZHYQ

Description

PT124B-128 Series melt pressure transmitter is ideal for space restricted areas applications required, where mounting space is limited. It also has a free-spinning jam nut that simplifies installation. The series comes equipped with six or eight pin bendix connector. It can be interchangeable with the similar world standard products. It is suitable to measure and control the melt pressure in chemical fiber equipment, rubber and plastic machine and so on.

Application

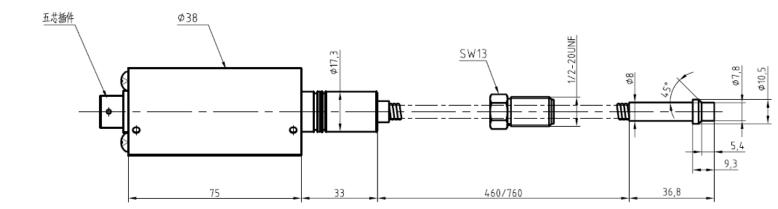
- Chemical fiber& spinning Equipment
- Polyester equipment
- Other pressure measurement and control

Feature

- High-standard quality
- ♦ Accuracy better than ±0.5%
- Stainless steel wetted parts
- Internal 80% Shunt Calibration
- Good stability and repeatability
- Exposed, bendable capillary

Dimension





PT124B-128



Specification

Range:	010MPa to 0150MPa (01500psi to 020000psi)
Output:	0~5V; 0~10V; 4-20mA
Accuracy:	±0.5%FS
Input Voltage:	24VDC
Repeatability:	±0.2%
Construction:	Wheatstone bridge
Bridge resistance:	350 ohms±10%
Overload pressure:	1.5×FSO
Internal calibration:	80%±1%
Insulation Resistance:	1000Megohms @50Vdc
Max Diaphragm Temp:	0~350 ℃
Electric connector:	5PIN, 6PIN
Process connector:	1/2"-20UNF, M14×1.5, M18×1.5 (Customer design)
Mounting Hole	

	D1	M22×1.5	M28×1.5	G3/4″	PT3/8"
	D2	Ф16.1	Ф18.3	Φ18.3	Ф10.3
§	D3	Ф20.1	Ф26.1	Ф24.2	Ф14.9
	М	Ф23	Ф30	Φ21	Φ11
	А	11	12	12	14
	В	12	15	15	19
Planar Sealed	С	40	35	35	40
	БИ	M12×1.5	M14×1.5		
<u> </u>	D1	WI12×1.5	W114×1.5	1/2-20UNF	M18×1.5
45	D1 D2	Ф8	Ф8	1/2-200NF Ф8	M18×1.5 Φ10.1
S S					
45	D2	Ф8	Ф8	Ф8	Ф10.1
	D2 D3	Ф8 Ф10.8	Ф8 Ф12.5	Ф8 Ф11.5	Ф10.1 Ф16.1
S S	D2 D3 D4	Φ8 Φ10.8 Φ12.5	Φ8 Φ12.5 Φ14.5	Φ8 Φ11.5 Φ13.1	Φ10.1 Φ16.1 Φ20

Model	Range(bar)	Output	Screw	Electric	Other requirement
			Thread	connection	
PT124B-128					
Example: PT124B-128	3-500Bar-4/20	mA-1/2-20U	NF-6PIN		

Shanghai Zhaohui Pressure Apparatus Co., Ltd

5-6F No.8 Building No.115 ,Lane 1276 Nanle Road Songjiang District Shanghai 201600 China Tel:+86-21-51691919 67755189 Fax:+86-21-67755185 E-mail: info@zhyqsensor.com www.zhyqsensor.com



ZHYQ Sensor & Control

Melt pressure transducer/transmitter

Operating instruction

ZHYQ

Attention for installation

1, Installation

Do not remove protective cap until ready to install. Prior to initial installation, verify correct machining of mounting hole. Install with aluminum gasket. The electronics housing should be secured, with the enclosed mounting bracket.

2, Remove

Make sure that there is no remained metal or plastic; remove all of the transducers from the equipment before you clean the extruder. You can remove the transducer only when the polymer is molten. And clean the diaphragm of the transducer with soft cloth as soon as you remove it. At the same time, you can use ZHYQ's cleaning tool kit to clean the remained material in the mounting hole in order to install easily next time.

3, Start-up

Bring system to operating temperature, and with no pressure, follow recommended procedures with instrumentation for zero and span adjustment. Make sure that there is sufficient "soak time" to assure that any material at the tip of the transducer is molten before process is started.

4, Electrical house

The tip of the transducer can endure high temperature, but the shell (electrical house) only endure temperature lower than 80° C, so it should place in the room temperature. It can benefit for the accuracy and natural life of the transducer if you keep the shell from the high temperature.

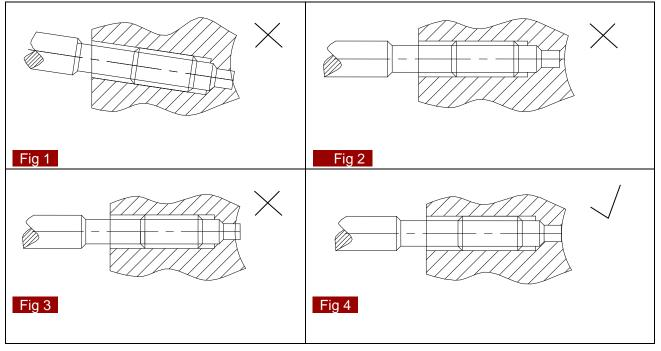
5, Overload effect

During the course of pressure measuring and controlling, it is better to make sure the transducer within the rated pressure, too long time overload the pressure will affect the accuracy and natural life of transducer, although the transducer own determinate overload ability.

6, Wiring

Use shielded cable, attach cable shield to ground at one end only. In order to prevent the jamming.

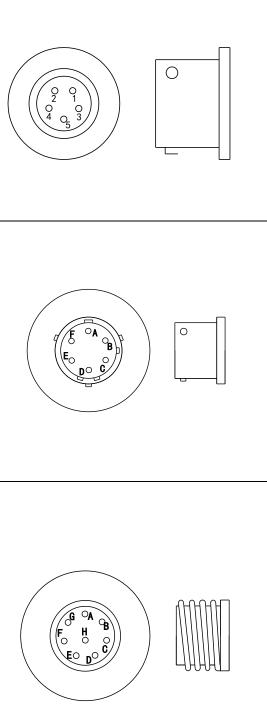
Select correct installation



ZHYQ

Wiring diagram

Output	Function	Color	5PIN	
0/5V,1-5V;	Signal +	Blue	1	
0/10V	Excitation +	Red	2	
0/0.5V	Signal -	White	3	
2.0mV/V	Excitation -	Yellow	4	/
	Calibration	Black	5	(
Output	Function	Color	5PIN	(
4/20mA	Signal+	Blue	1	
	Excitation+	Red	2	
	Calibration	Yellow	4	
	Calibration	Black	5	
Output	Function	Color	6PIN	
0-5V;1-5V;	Signal +	Blue	A	
0-10V;	Signal -	Green	В	
0/0.5V	Excitation +	Red	С	
3.33mV/V	Excitation -	Yellow	D	
	Calibration	Brown	E	
	Calibration	Black	F	
Output	Function	Color	6PIN	
4-20mA	E+/ S+	Red	А	
	E-/ S-	Blue	В	
	Calibration	Yellow	E	
	Calibration	Black	F	
Output	Function	Color	8PIN	
0-5V;1-5V;	Excitation +	Red	А	
0-10V;	Signal +	Blue	В	
0/0.5V	Excitation -	Yellow	С	
3.33mV/V	Signal -	Green	D	
		/White		
	Calibration	Brown	E	
	Calibration	Black	F	
	Blank		G, H	
Output	Function	Color	8PIN	
4-20mA	E+/ S+	Red	А	
	E+/ S+	Blue	В	
	Calibration	Yellow	E	
	Calibration	Black	F	



Shanghai Zhaohui Pressure Apparatus Co., Ltd

5-6F No.8 Building No.115 ,Lane 1276 Nanle Road Songjiang District Shanghai 201600 China Tel:+86-21-51691919 67755189 Fax:+86-21-67755185 E-mail: info@zhyqsensor.com www.zhyqsensor.com

